

Resource Management Overview and Food

These practice questions can be used by students and teachers and is Suitable for GCSE AQA Geography Topic Questions 8035

Level: GCSE AQA 8035

Subject: Geography

Exam Board: GCSE AQA

Topic:Resource Management Overview and Food

GCSE GEOGRAPHY

Name:

Resource Management Overview and Food

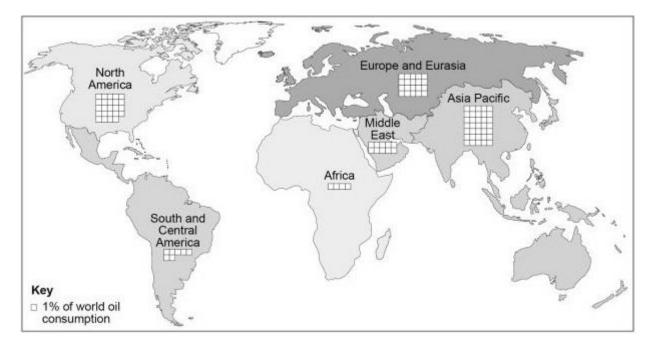
Complete the questions by typing in the answer boxes, which will expand as necessary.

EXAM PA

Then fill in the self-assessment form as fully as you can to help you reflect on your work.

Resource Management Overview

1 Study the map below showing world oil consumption in 2016.



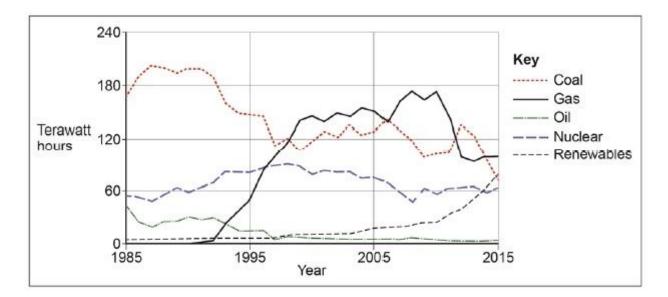
(a) What is the difference between Africa and North America's share of world oil consumption shown in the map above.

(1)

(b) Using the map and your own understanding, suggest how inequalities in the consumption of resources influence well-being.

(3) (Total 4 marks)

2 Study the graph showing sources used to generate electricity in the UK (1985–2015).



EXAM PAR

(a) Use the graph to complete the paragraph below.Choose the correct answers from this list.

fluctuated	coal	19	92	
remained steady	oil	19	89	
The supply of electricity			between 1985 and 2015.	
In 1985	v	was the main s	source used to generate	
electricity, supplying over	er 60%. By	2015 gas had	become the number one	
source used to generate	e electricity,	the rapid incre	ease in the use of gas	
having started in				
			(3	3)

- (b) Give two reasons why the use of coal decreased between 1985–2015.
- (2) (Total 5 marks)

3 Outline **one** advantage of the trend towards agribusiness in the UK.

(Total 2 marks)

4 How does increasing food miles lead to a larger carbon footprint?



Resource Management Overview and Food

(Total 2 marks)

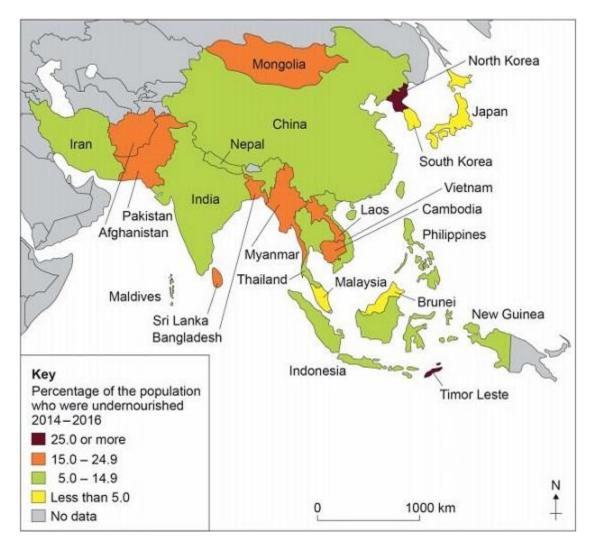
- 5 Study the extract below, information about UK population and the proportion of people owning dishwashers.
 - The UK population is projected to increase over the next 25 years from 64.6 million in 2014 to 74.3 million in 2039.
 - 27% owned dishwashers in 2001/02 and 40% in 2010.

Using the extract, outline why the demand for water is likely to increase in the future.

(Total 2 marks)

Food

6 Study the map below of South and East Asia showing the percentage of people who were undernourished between 2014 and 2016.



(a) Name one country where less than 5% of the population were undernourished.

(1)

(b) How many of the Asian countries shown in the map above had 15–24.9% of their population undernourished?

Put an X in **one** box only.



(1)

What percentage of the 24 countries in Asia for which data is shown had 15–24.9% of their population undernourished?

Answer to 1 decimal place.

(1)

(c) Describe the distribution of countries which had 15–24.9% of their population undernourished as shown in the map above.

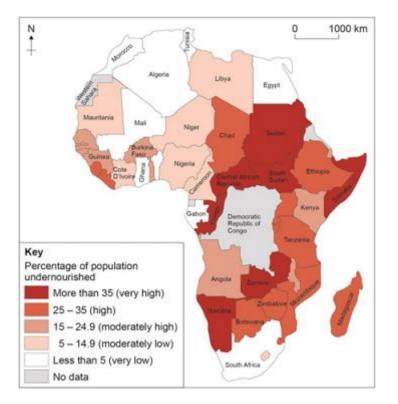
EXAM PAPERS

(2) (Total 5 marks)

7 Outline one reason why some countries have a limited food supply.

(Total 2 marks)

8 Study the map showing the percentage of population that was undernourished in Africa in 2014.



- (a) What percentage of the population in Chad was undernourished in 2014?Put an X in **one** box only.
 - A 5–14.9%
 - B 15–24.9%

For more help, please visit our website www.exampaperspractice.co.uk



C 25–35%

D

More than 35%

(1)

(b) Using the map, describe the distribution of countries in Africa where there are high and very high levels of undernourishment.

(2) (Total 3 marks)

Feedback Form Instructions

When you have answered as many questions as you can, complete the form on the last page to help you reflect on your work.

How to fill in the form

1 Put your confidence score in Column C. This is not about the number of marks you achieved but how sure you felt while you were answering the question.

Confidence	Definition
0	I didn't answer this one
1	I guessed the answer
2	I needed help with the answer
3	I understood the question but wasn't sure about my answer
4	I was fairly confident I would get most of the marks
5	I was sure my answer was correct and I would get full marks

2 Use the mark scheme to check your answers.

Put the mark you think you achieved in Column Mark.

- 3 Write an overall comment about how you felt each question went.
 - If you got help, make a note in the comment box specifying the source: internet, friend, book, parent or tutor.
- 4 Complete 'I can...' and 'I need to...' sentences.
 - 'I can...' sentences might include the questions you found easiest to answer, got the most marks for or felt the most confident about.
 - 'I need to...' sentences might include areas you need to revise, questions you want to ask your teacher or the next topic or skill you want to work on.
- 5 Return the form to your teacher.

Resource Management Overview and Food

Name

F,回

	Total	Self-assessment		
Qu	marks	С	Mark	Comment
1	4			
2	5			
3	2			
4	2			
5	2			
6	5			
7	2			
8	3			
Overall I can I need to				

GCSE Geography

	Total Teac		cher review		
Qu	marks	Mark	Comment		
1	4				
2	5				
3	2				
4	2				
5	2				
6	5				
7	2				
8	3				
Overall You can You need to					