

Challenge of Natural Hazards

These practice questions can be used by students and teachers and is Suitable for GCSE AQA Geography Topic Questions 8035

Level: GCSE AQA 8035

Subject: Geography

Exam Board: GCSE AQA

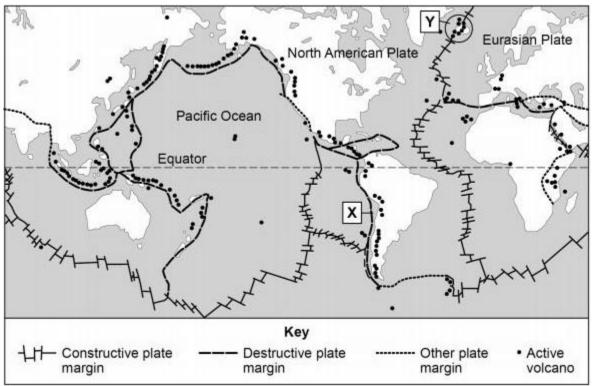
Topic: Challenge of Natural hazards



GCSE GEOGRAPHY Name: The Challenge of Natural Hazards Complete the questions by typing in the answer boxes, which will expand as necessary. Then fill in the self-assessment form as fully as you can to help you reflect on your work. **Tectonic Hazards** 1 Study the diagram below, showing two different plate margins. Plate Plate - Plate Plate Mantle Magma Mantle Magma What is a plate margin? (a) (2) (b) Describe the difference(s) between destructive and constructive plate margins. (3) (Total 5 marks) 2 Describe the characteristics of oceanic crust.

3 Study the world map below showing plate margins and active volcanoes.

(Total 3 marks)



	A	All active volcanoes occur in lines along plate margins.	
	В	There are more active volcanoes along constructive margins than destructive margins	
	С	There are many active volcanoes around the edge of the Pacific Ocean.	
	D	Active volcanoes are found along the eastern side of North and South America.	
(b)	Desc	cribe the movement of plates along plate margin X.	
			(Total 2
	Storms	s he conditions that lead to the formation of tropical revolving	

5 Study the map showing the track of Hurricane Irma in September 2017.



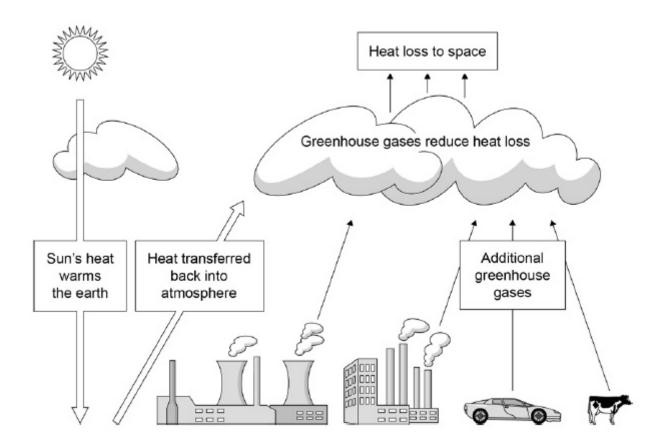
Saffir-Simpson Hurricane Wind Scale

Category	Wind speed (km/hour)	
1	119-153	
2	154-177	
3	178-208	
4	209-251	
5	252 or higher	

(a)	Using the map above, describe the track of Hurricane Irma between 6 September 2017
	and 12 September 2017.

	(b)	Using the map above, what happened to the wind speed of Hurricane Irma between 8 and 12 September 2017?
		(1)
		(Total 3 marks)
6	Stud	y the photograph showing the effects of Hurricane Matthew in south western Haiti.
		THE REPORT OF THE PARTY OF THE
	3	
	T	
		ALVIE STATE
	-	一起的
	4	
		g the photograph, state two primary effects of Hurricane Matthew.
	1	
	2	
	<u> </u>	(Total 2 marks)
Clim	nato C	hange
7		t is 'global climate change'?
		(Total 2 marks)

8 Study the diagram showing the process of global warming, a cause of climatic change.

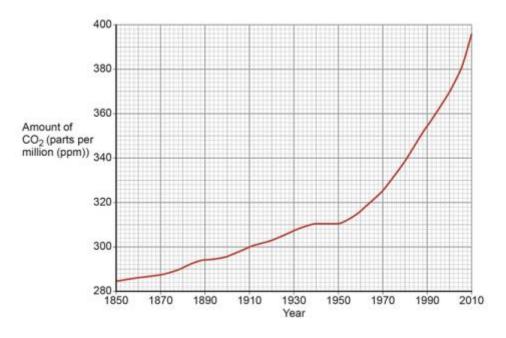


Identify two sources of greenhouse gases suggested by the diagram.

1			
2			

(Total 2 marks)

9 Study the figure, a graph showing changes in the amount of carbon dioxide (CO₂) in the atmosphere.



` '	Describe the change in the amount of carbon dioxide in the atmosphere shown in the graph.

(2)

(b) Outline **one** reason why the concentration of carbon dioxide in the atmosphere has changed over time.

(2)

(Total 4 marks)

10 Explain how volcanic activity and orbital changes may cause long-term climate change.

(Total 4 marks)

Feedback Form Instructions

When you have answered as many questions as you can, complete the form on the last page to help you reflect on your work.

How to fill in the form

1 Put your confidence score in Column C. This is not about the number of marks you achieved but how sure you felt while you were answering the question.

Confidence	Definition
0	I didn't answer this one
1	I guessed the answer
2	I needed help with the answer
3	I understood the question but wasn't sure about my answer
4	I was fairly confident I would get most of the marks
5	I was sure my answer was correct and I would get full marks

2 Use the mark scheme to check your answers.

Put the mark you think you achieved in Column Mark.

- Write an overall comment about how you felt each question went.
 - If you got help, make a note in the comment box specifying the source: internet, friend, book, parent or tutor.
- 4 Complete 'I can...' and 'I need to...' sentences.
 - 'I can...' sentences might include the questions you found easiest to answer, got the most marks for or felt the most confident about.
 - 'I need to...' sentences might include areas you need to revise, questions you want to ask your teacher or the next topic or skill you want to work on.
- 5 Return the form to your teacher.

The Challenge of Natural Hazards Feedback form Name Self-assessment Total Qu marks С Mark Comment 5 1 2 3 3 2 4 3 5 3 2 6 7 2 8 2 9 4 10 4 Overall I can I need to

Qu	Total marks	Teacl	ner review
		Mark	Comment
1	5		
2	3		
3	2		
4	3		
5	3		
6	2		
7	2		
8	2		
9	4		
10	4		
Overall You can You need to			