

Boost your performance and confidence with these topic-based exam questions


Practice questions created by actual examiners and assessment experts

Detailed mark scheme

Suitable for all boards

Designed to test your ability and thoroughly prepare you

# 5.3 Integration



# **IB Maths - Revision Notes**

**AA HL** 



# 5.3.1 Introduction to Integration

# Introduction to Integration

## What is integration?

- Integration is the opposite to differentiation
  - Integration is referred to as antidifferentiation
  - The result of integration is referred to as the antiderivative
- Integration is the process of finding the expression of a function (antiderivative) from an expression of the derivative (gradient function)

# What is the notation for integration?

• An integral is normally written in the form

 $\int f(x) \, \mathrm{d}x$ 

- the large operator  $\int$  means "integrate"
- " $\mathrm{d}x$ " indicates which variable to integrate with respect to
- f(x) is the function to be integrated (sometimes called the integrand)
- The antiderivative is sometimes denoted by F(x)
  - there's then no need to keep writing the whole integral; refer to it as F(x)
- F(x) may also be called the **indefinite integral** of f(x)

# What is the constant of integration?

Copy is Recall one of the special cases from **Differentiating Powers of x** 

© 2024 Example f(x) = a then f'(x) = 0

- This means that integrating 0 will produce a **constant** term in the antiderivative
  - a zero term wouldn't be written as part of a function
  - every function, when integrated, potentially has a constant term
- ullet This is called the **constant** of **integration** and is usually denoted by the letter  ${\cal C}$ 
  - it is often referred to as "plus C"
- Without more information it is impossible to deduce the value of this constant
  - there are endless antiderivatives, F(x), for a function f(x)



# Integrating Powers of x

### How do lintegrate powers of x?

- Powers of *X* are integrated according to the following formulae:
  - If  $f(x) = x^n$  then  $\int f(x) dx = \frac{x^{n+1}}{n+1} + c$  where  $n \in \mathbb{Q}$ ,  $n \neq -1$  and c is the constant of integration
  - This is given in the formula booklet
- If the power of X is multiplied by a constant then the integral is also multiplied by that constant

If 
$$f(x) = ax^n$$
 then  $\int f(x) dx = \frac{ax^{n+1}}{n+1} + c$  where  $n \in \mathbb{Q}$ ,  $n \neq -1$  and  $a$  is a constant and  $c$  is the **constant** of **integration**

- Note that the formulae above do not apply when x = -1 as this would lead to division by zero
- Remember the special case:

$$\int a \, dx = ax + c$$

$$e.g. \int 4 \, dx = 4x + c$$

- This allows **constant** terms to be integrated
- Functions involving roots will need to be rewritten as fractional powers of X first

Copyrignteg. If 
$$f(x) = 5\sqrt[3]{x}$$
 then rewrite as  $f(x) = 5x^{\frac{1}{3}}$  and integrate

© 10 Functions involving fractions with denominators in terms of X will need to be rewritten as negative powers of X first

• e.g. If 
$$f(x) = \frac{4}{x^2} + x^2$$
 then rewrite as  $f(x) = 4x^{-2} + x^2$  and integrate

■ The formulae for integrating powers of X apply to all rational numbers so it is possible to integrate any expression that is a sum or difference of powers of X

e.g. If 
$$f(x) = 8x^3 - 2x + 4$$
 then
$$\begin{cases} 6x & 3x^3 + 1 & 2x^{1+1} \\ 6x & 3x^{2} & 3x^{2} & 3x^{2} & 3x^{2} \end{cases}$$

$$\int f(x) \, dx = \frac{8x^{3+1}}{3+1} - \frac{2x^{1+1}}{1+1} + 4x + c = 2x^4 - x^2 + 4x + c$$



- Products and quotients cannot be integrated this wayso would need expanding/simplifying first
  - e.g. If  $f(x) = 8x^2(2x-3)$  then

$$\int f(x) \, dx = \int (16x^3 - 24x^2) \, dx = \frac{16x^4}{4} - \frac{24x^3}{3} + c = 4x^4 - 8x^3 + c$$

## What might I be asked to do once I've found the anti-derivative (integrated)?

- With more information the **constant of integration**, C, can be found
- The area under a curve can be found using integration

# 🚺 Exam Tip

- You can speed up the process of integration in the exam by committing the pattern of basic integration to memory
  - In general you can think of it as 'raising the power by one and dividing by the new power'
  - Practice this lots before your exam so that it comes quickly and naturally when doing more complicated integration questions

# Worked example

Given that

$$\frac{dy}{dx} = 3x^4 - 2x^2 + 3 - \frac{1}{\sqrt{x}}$$

find an expression for Y in terms of X.

ract Firstly rewrite all terms as powers of a

$$y = \int (3x^4 - 2x^2 + 3 - x^{-\frac{1}{2}}) dx$$

$$y = \frac{3x^5}{5} - \frac{2x^3}{3} + 3x - \frac{x^{\frac{1}{2}}}{\frac{1}{2}} + c$$
Special case

Integration

Degatives, 
$$-\frac{1}{2}+1=\frac{1}{2}$$

$$y = \frac{3}{5}x^5 - \frac{2}{3}x^3 + 3x - 2\sqrt{x} + c$$



# 5.3.2 Applications of Integration

# Finding the Constant of Integration

#### What is the constant of integration?

- When finding an anti-derivative there is a constant term to consider
  - this constant term, usually called C, is the **constant** of **integration**
- In terms of graphing an anti-derivative, there are endless possibilities
  - collectively these may be referred to as the family of antiderivatives or family of curves
  - the constant of integration is determined by the **exact** location of the curve
    - if a point on the curve is known, the constant of integration can be found

#### How do I find the constant of integration?

For  $F(x) + c = \int f(x) dx$ , the **constant** of **integration**, c - and so the particular antiderivative - can be found if a point the graph of y = F(x) + c passes through is known

#### STEP 1

If need be, rewrite f(x) into an integrable form Each term needs to be a power of X (or a constant)

#### STEP 2

Integrate each term of f'(x), remembering the constant of integration, "+c" (Increase power by 1 and divide by new power)

STEP 3

Substitute the x and y coordinates of a given point in to  $\mathrm{F}(x)+c$  to form an equation in c

Solve the equation to find  $oldsymbol{c}$ 

# Exam Tip

- If a constant of integration can be found then the question will need to give you some extra information
  - If this is given then make sure you use it to find the value of c



# Worked example

The graph of y = f(x) passes through the point (3, -4). The gradient function of f(x) is given by  $f'(x) = 3x^2 - 4x - 4$ .

Find f(x).

STEP 1 
$$f'(x)$$
 is already in an integrable form  $f'(x) = 3x^2 - 4x - 4$ 

$$f(\infty) = \frac{3x^3 - 4x^2}{3} - 4x + c$$

$$f(\infty) = \infty^3 - 2\infty^2 - 4\infty + c$$

STEP 3 Substitute ac and y coordinates to find c

$$\therefore (3)^3 - 2(3)^2 - 4(3) + c = -4$$

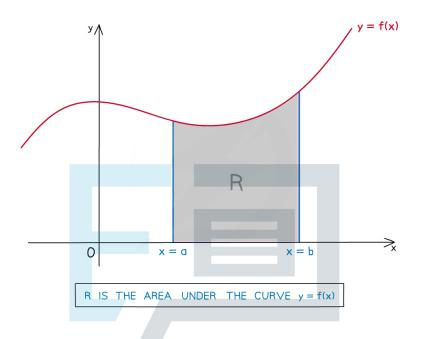


© 2024 Exam Papers Practice



#### Area Under a Curve Basics

# What is meant by the area under a curve?



- The phrase "area under a curve" refers to the area bounded by
  - the graph of y = f(x)
  - the X-axis
  - the X-axis
    the vertical line X = a

the **vertical** line X = b

- The **exact area under a curve** is found by evaluating a **definite integral**
- The graph of y = f(x) could be a straight line
  - the use of **integration** described below would still apply
    - but the shape created would be a trapezoid
    - so it is easier to use " $A = \frac{1}{2}h(a+b)$ "

#### What is a definite integral?

$$\int_a^b f(x) \, \mathrm{d}x = \mathrm{F}(b) - \mathrm{F}(a)$$

- This is known as the Fundamental Theorem of Calculus
- a and b are called limits
  - a is the lower limit
  - **b** is the **upper** limit
- f(x) is the integrand



- F(x) is an **antiderivative** of f(x)
- The constant of integration ("+c") is not needed in definite integration
  - "+c" would appear alongside both F(a) and F(b)
  - subtracting means the "+c"'s cancel

#### How do I forma definite integral to find the area under a curve?

The graph of y = f(x) and the x-axis should be obvious boundaries for the area so the keyhere is in finding a and b-the lower and upper limits of the integral

#### STEP 1

Use the given sketch to help locate the limits
You may prefer to plot the graph on your GDC and find the limits from there

#### STEP 2

Look carefully where the 'left' and 'right' boundaries of the area lie

If the boundaries are vertical lines, the limits will come directly from their equations

Look out for the V-axis being one of the (vertical) boundaries – in this case the limit (X) will be 0

One, or both, of the limits, could be a root of the equation f(x) = 0

i.e. where the graph of y = f(x) crosses the *X*-axis

In this case solve the equation f(x) = 0 to find the limit(s)

A GDC will solve this equation, either from the graphing screen or the equation solver

#### STEP 3

The definite integral for finding the area can now be set up in the form

 $A = \int_{a}^{b} f(x) dx$ 

Copyright

© 2024 Exam Papers Practice

# Exam Tip

- Look out for questions that ask you to find an indefinite integral in one part (so "+c" needed), then in a later part use the same integral as a definite integral (where "+c" is not needed)
- Add information to any diagram provided in the question, as well as axes intercepts and values of limits
  - Mark and shade the area you're trying to find, and if no diagram is provided, sketch one!



# Definite Integrals using GDC

#### Does my calculator/GDC do definite integrals?

- Modern graphic calculators (and some 'advanced' scientific calculators) have the functionality to evaluate definite integrals
  - i.e. they can calculate the **area under a curve** (see above)
- If a calculator has a button for evalutaing definite integrals it will look something like

$$\int_{\Box}^{\Box}\Box$$

- This may be a physical button or accessed via an on-screen menu
- Some GDCs may have the ability to find the area under a curve from the graphing screen
- Be careful with **any** calculator/GDC, they may not produce an **exact** answer

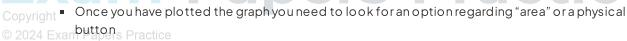
#### How do luse my GDC to find definite integrals?

#### Without graphing first ...

- Once you know the definite integral function your calculator will need three things in order to
  evaluate it
  - The function to be integrated (integrand) (f(x))
  - The **lower** limit (a from x = a)
  - The upper limit (b from x = b)
- Have a play with the order in which your calculator expects these to be entered some do not always work left to right as it appears on screen!

#### With graphing first ...

- Plot the graph of y = f(x)
  - You may also wish to plot the vertical lines x=a and x=b
    - make sure your GDC is expecting an "X =" style equation



- it may appear as the integral symbol (e.g.  $\int dx$ )
- your GDC may allow you to select the lower and upper limits by moving a cursor along the curve - however this may not be very accurate
- your GDC may allow you to type the exact limits required from the keypad
  - the lower limit would be typed in first
  - read any information that appears on screen carefully to make sure

# Exam Tip

- When revising for your exams always use your GDC to check any definite integrals you have carried out by hand
  - This will ensure you are confident using the calculator you plan to take into the exam and should also get you into the habit of using you GDC to check your work, something you should do if possible



# Worked example

a) Using your GDC to help, or otherwise, sketch the graphs of

$$y = x^4 - 2x^2 + 5$$

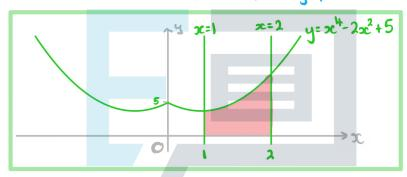
x = 1 and

x = 2 on the same diagram

Use the 'graph' menu on your GOC to plot  $y = x^4 - 2x^2 + 5$ . You may then need to change the 'input type' to 'x='

to enter  $\infty=1$  and  $\infty=2$ .

Plot the graph on your GDC and sketch the result, ensuring to include all the main properties of each graph.



b)

The area enclosed by the three graphs from part (a) and the X-axis is to be found.

Write down an integral that would find this area.

# Copyright © 2024 Exam Papers Practice $\left(x^{4}-2x^{2}+5\right)$ dx

**Practice** 

c) Using your GDC, or otherwise, find the exact area described in part (b).

Give your answer in the form  $\frac{a}{b}$  where a and b are integers.

Area = 
$$\int_{1}^{2} (x^{4}-2x^{2}+5) dx = \frac{98}{15}$$
 square units

From the graphing screen on our GOC the integral value was given as 6.53333333 - not exact!